# **SVANGE 2430R LED Medicine Cabinet - Specification Sheet**



#### **Features**

- Dimmable LED task lighting
- Integrated touch sensor control with memory
- Energy efficient LED lighting 5000K
- 2003Lumens
- CRI 90+
- Integrated Defogger

#### Construction

- · Quality polished edge mirror
- · Single phase wire installation
- 5 MM Silver Backed Copper Free
- Installation Either Surface Mount
- (Side Mirror Trim Panels included) or Recessed
- Includes installation hardware

# **Codes/Standards Applicable**


- Conforms to UL Std. 962
- Cert. to CSA Std. C22.2 No.250.0-08
- ETL Intertek 5004931

# **Electrical System**

- 120Vac, 60Hz, 45W
- Electric Current: 0.38A
- Wattage: 45W

#### Model

SVANGE 2430R




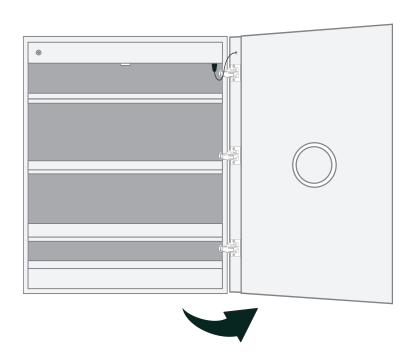
# **Electrical System**

- Perfomance Requirments: Contains the required
- Supervisory Circiut with the Auto-Monitoring Function as noted by UL 1310
- Input Voltage: Min 112Vac, Nom 125Vac, Max 137Vac
- Frequency:60Hz
- Front Receptacle Current: 102-132Vac Nominal 15A
- USB Output Current:5VDC Nominal 4A



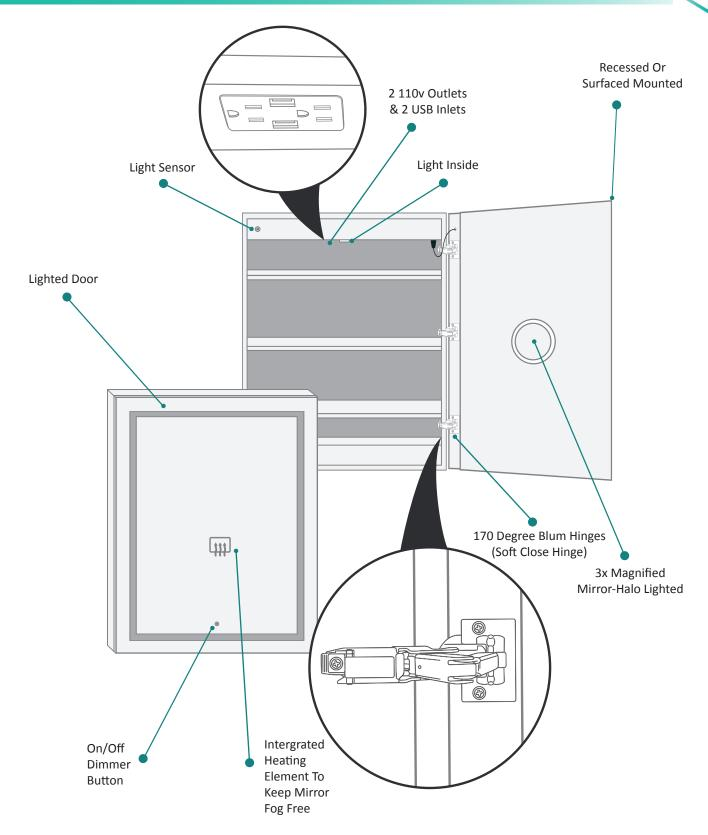
## **CABINET CONFIGURATION**







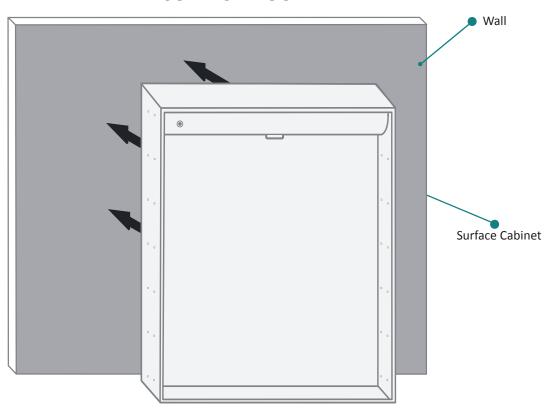


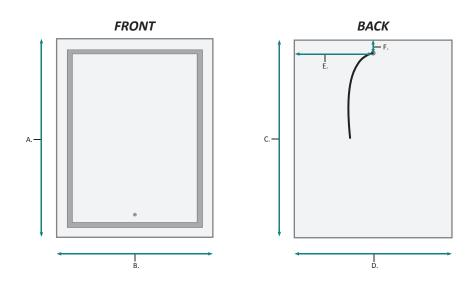






## **SURFACE MOUNT**



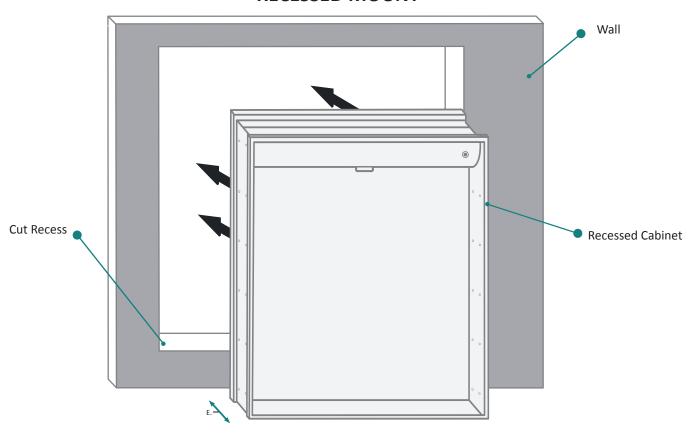


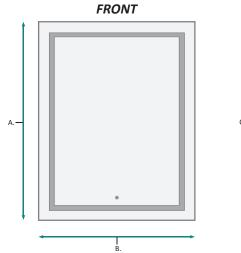
#### **FRONT & BACKS**

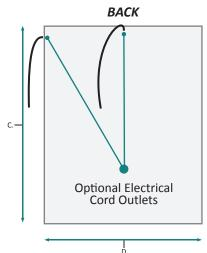
MODEL	ODEL A		В С		Е	F	
SVANGE2430R	30	24	29-1/2	23	11-1/4	1-1/8	



## **RECESSED MOUNT**





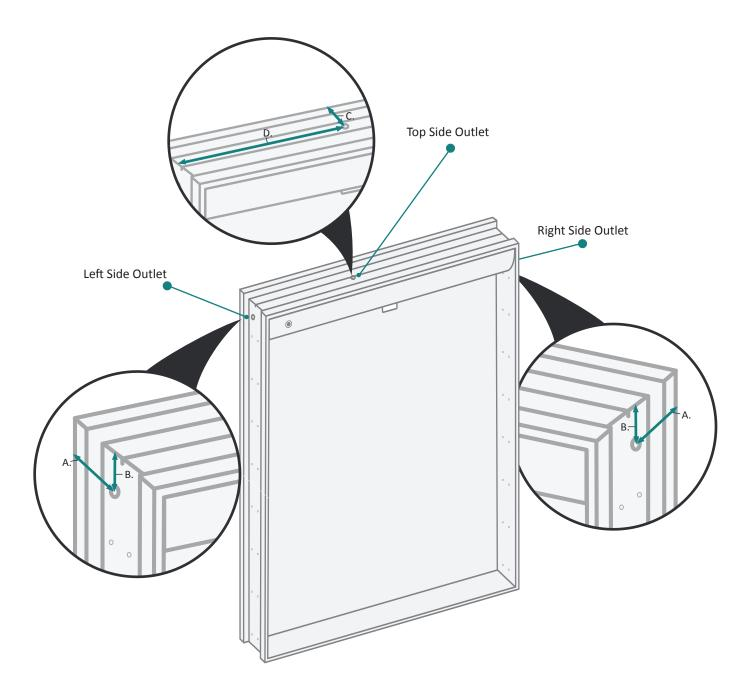


#### **FRONT & BACKS**

MODEL	А	В	С	D	Е	
SVANGE2430R	30	24	29-1/2	23	3-7/8	



### RECESS INSTALLATION OPTIONAL ELECTRICAL CORD LOCATIONS

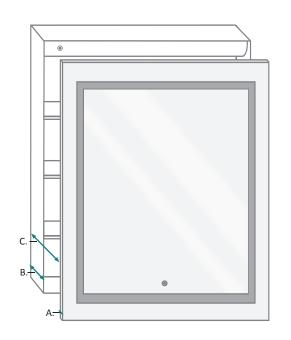


#### **ELECTRICAL CORD LOCATIONS**

MODEL	А	В	С	D
SVANGE2430R	1-1/2	1-1/8	1-3/8	11-1/4



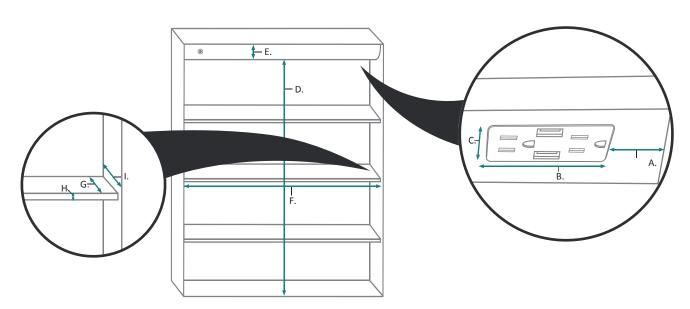




# INTERIOR DOOR E. G. D.

#### **DOOR & CABINET**

MODEL	А	В	С	D	Е	F	G
SVANGE2430R	7/8	3-7/8	4-3/4	18	3/8	5-1/4	11-1/4



#### **INTERIOR CABINET**

MODEL	А	В	С	D	Е	F	G	Н	1
SVANGE2430R	3-3/4	5-5/8	1-1/4	38-1/4	2-1/4	22-1/2	2-3/8	3/8	3-5/8